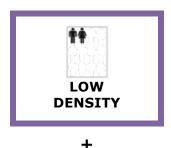


You have selected an area with the following characteristics:







CHECK ADDITIONAL LOCAL DATA (E.g. High groundwater, prone to flood or outbreaks of disease)

Areas with high water table, and/or areas prone to flood or regular outbreaks of waterborne diseases (e.g. Cholera) pose serious risk to public health. These areas are considered "stress areas" requiring emergency intervention.

The combination of these three parameters + additional local data is useful for shortlisting suitable "environmental sanitation" solutions for specific areas in Dar es Salaam).

NOTE: SEEK EXPERT CONSULTATION BEFORE IMPLEMENTATION

Prior to implementation, it is essential to consult with environmental sanitation experts and key stakeholders, to identify the true landscape and needs of the beneficiaries. This can be conducted in the form of a feasibility study or field surveys in selected areas.

Selection of the most suitable sanitation solutions also needs to include a thorough economic analysis. Only then can the most feasible environmental sanitation interventions for specific areas be implemented.

Environmental sanitation is a holistic approach to achieving a sanitary urban environment, considering all aspects related to hygiene, notably those aspects directly linked to human health and quality of life. On the following pages, environmental sanitation options will be included under the categories of:

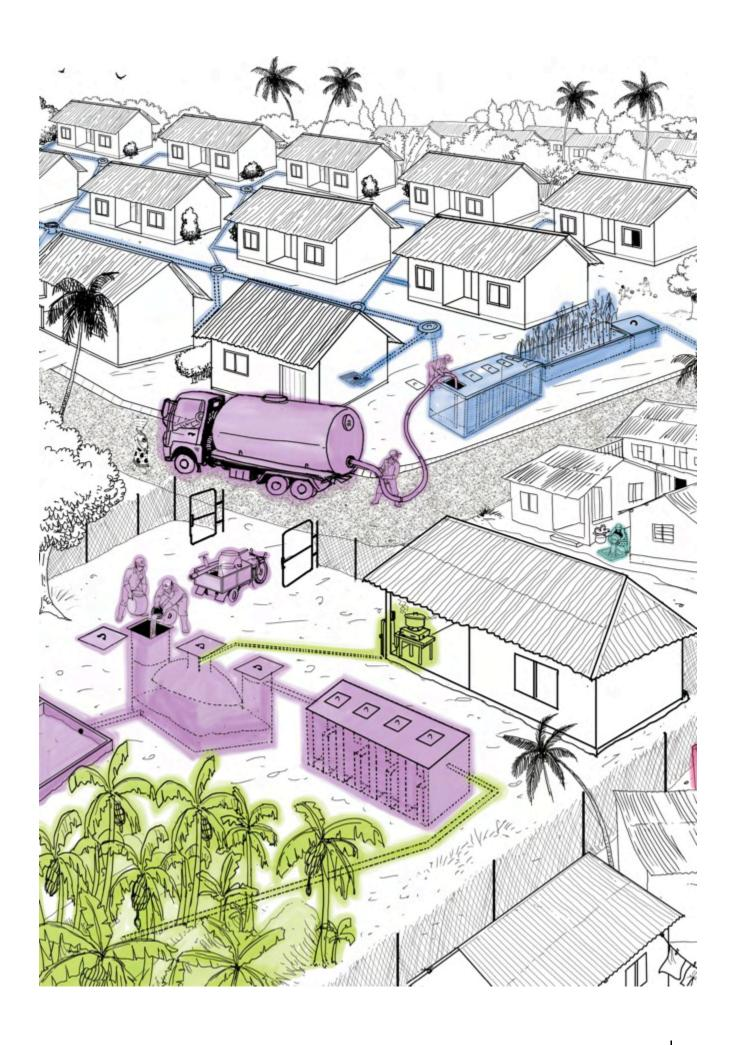


	Sanitation, excreta & wastewater management (including greywater and faecal sludge)	
	Toilet type (Source of wastewater generation) On-site storage/treatment Conveyance to off-site treatment Faecal sludge emptying, conveyance and treatment. Greywater re-use/disposal	5 6 6
	Solid Waste Management	11
	Source separation	. 12 . 12 . 12
0	Stormwater drainage & discharge of treated wastewater	17
	Groundwater recharge Re-use in agriculture / aquaculture Disposal / discharge	. 18 . 18
	Water supply Borehole	. 20
	Water supply delivery Extend to water supply network	
0	Cross-cutting measures	22
	Additional resources & references	23

NOTE: FOR USE AS A GUIDE ONLY

The recommendations within this document are intended as a guide only, as the first steps for planning city sanitation interventions or "which sanitation solutions go where?"

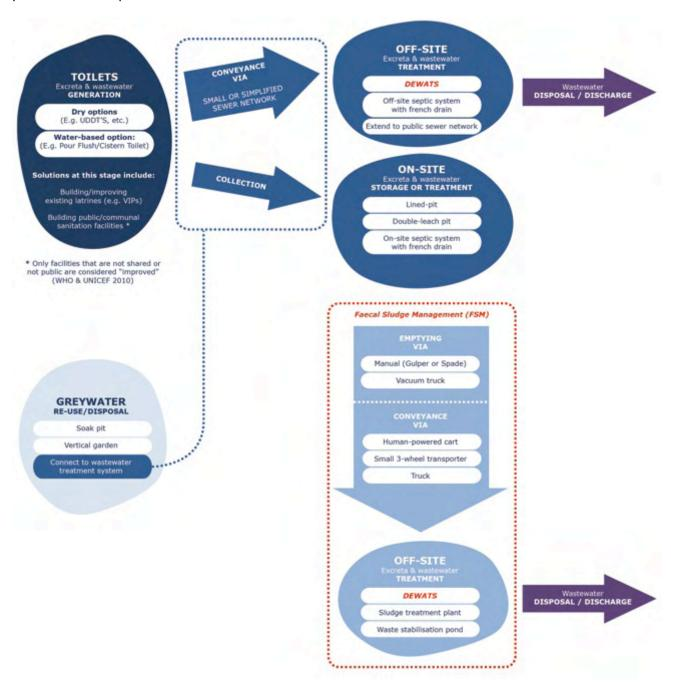
These recommendations assist the identification of feasible environmental sanitation service options for various areas of the city, as well as highlighting areas requiring urgent attention. However, it is important to note that the recommendations within the guide have been determined using data averages and estimations across a large area (macrolevel) – therefore, these recommendations are not detailed prescriptions for immediate, micro-level intervention on the ground.





Sanitation, excreta & wastewater management (including greywater and faecal sludge)

The activities related to sanitation, excreta & wastewater management (including greywater and faecal sludge) can be understood as a part of a holistic "sanitation value chain", which considers all stages between the source of wastewater generation until the final disposal or discharge point. For example:



Recommended solutions for this selected area:

Toilet type (Source of wastewater generation)



Improved individual latrines (e.g. VIPs): might include the construction of a new substructure (e.g. pit lined with cement blocks, sand cement rings or normal blocks), new superstructure (e.g. shelter made from cement blocks with roofing sheets, and walls lined with tiles, paint or plaster) and/or a new user interface (e.g. improved slab, or pour-flush pan). These latrines can be further improved with the addition of a ventilation pipe (Ventilated Improved Pit) or through connections to on-site septic solutions or sewer networks.

Cost estimate for one household:

For new improved latrine (1.5m x 1.5m):

- Superstructure made with cement blocks and corrugated steel roofing = TSh 546,000
- Improved ceramic pour-flush toilet basin, complete with fittings and PVC pipe connections = TSh 31,500


Note: An un-lined or un-reinforced pit cannot support a heavy superstructure.

For raised VIP latrine:

- Superstructure = TSh 500,000
- Substructure (2m deep lined pit) = TSh 475,000
- Integrated latrine slab = TSh 77,000

Annual operation, maintenance and cleaning costs to maintain a hygienic latrine (e.g. buckets, water, hose, gloves, disinfectant, etc.) = TSh 165,000

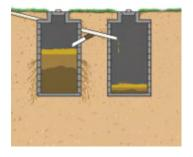
On-site storage/treatment



Lined-pit: A single or double hole lined with sand-cement rings, trapezoidal cement blocks or normal blocks, which might also be raised off the ground in areas with high water table or floodprone. Lined pits are more permanent and long lasting than unlined-pits, and preventing soil from collapsing. Sludge can be easily removed and the pit re-used many times.

Cost estimate:

- Substructure (3.1m deep) = Lined-pit (un-sealed) TSh 535,000; Lined-pit (sealed) TSh 595,000
- * Sealed pit: is lined with a base-slab and the inner walls lined with cement, plaster or mortar. Sealed pits prevent groundwater contamination from leaching, but fill up faster and require more regular emptying.
- * Un-sealed pit: standard construction using cement-rings or blocks, without lining the inner walls. This allows the liquid content to percolate into the surrounding soil.

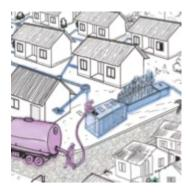


Double leach-pit: Two alternating partially lined (sealed on the bottom) pits, where one pit is used until it becomes full. At the same time, wastewater slowly permeates into the surrounding soil, which allows the easy removal of degraded, dewatered soil.

Cost estimate for pour-flush latrine (off-set double pits):

- Substructure = TSh 550,000
- Superstructure = TSh 502,000

Conveyance to off-site treatment



Small or simplified sewer network connected to off-site septic solution: Small sewerage networks are constructed using smaller diameter pipes laid at a shallower depth and a flatter gradient than conventional sewers. Typically these pipes lead to a decentralised wastewater treatment solution (DEWATS).

Cost estimate:

Per linear meter of sewer network:

- 70mm PVC pipe = TSh 17.820
- 110mm PVC pipe = TSh 20,800
- 160mm PVC pipe = TSh 33,150

*This estimate excludes additional costs associated with manhole covers or inspection chambers, which may be +20% depending on the terrain and over site-specific factors. Costs will also vary according to the depth of excavation required. This estimate is for a shallow depth of up to 500mm.

Faecal sludge emptying, conveyance and treatment



Manual emptying: The process of manually removing sludge from on-site sanitation solutions using human-power. Emptying can be done using buckets and shovels, or by using a portable, manually operated pump specially designed for sludge (e.g. "Gulper"). Sludge is then transported to a sludge treatment plant in containers using a pushcart or small 3-wheel transporter. Each trip can transport 350 litres.

Cost estimate:

 Per trip = TSh 30,000 - 40,000 per trip (depending on the distance to wastewater treatment plant; household income level; and level of difficulty in emptying)

Innovative solutions beyond conventional systems: Introducing DEWATS & FSM



DEWATS Decentralised wastewater treatment solutions: are designed to manage and treat domestic wastewater, septage and pit latrine sludge as well as organic industrial wastewater. As illustrated in the image above, DEWATS offer decentralised and flexible alternatives to centralised sewerage systems, with many possible applications. DEWATS represent the intersection between wastewater generation and treatment before it is discharged into the environment. They can be designed as stand-alone, on-site systems, or connected to an off-site public sewer system.

DEWATS use low-technology components (E.g. Anaerobic baffle reactors, biogas digesters, planted gravel filters) that can be built with locally available materials. As such, they provide an affordable alternative to - or integrated into - centralised sewerage systems, and can be operated and maintained through public or private service providers. DEWATS provide wastewater treatment and disposal solutions for:

- Single households (one source of wastewater) & housing schemes (multiple sources of wastewater)
- Public/communal sanitation centres or ablution facilities
- Greywater disposal
- Faecal sludge management

FSM Faecal sludge management: provides professional, on-demand services for the emptying of pit latrines, followed by the safe treatment and disposal of faecal sludge (combined with transfer station or full treatment system). According to the level of accessibility, services are performed either manually (Gulper with pushcart or small 3-wheel transporter) or with vacuum truck.



Small vacuum tanker system: Small storage tank with a vacuum pump powered by an engine, mounted to a trailer and transported by small, motorised vehicle. This system is for emptying and transporting faecal sludge, septage and urine to a sludge treatment plant. Humans are required to operate the pump and manoeuvre the hose, but sludge is not manually lifted or transported. Motorised emptying and transport, is fast and generally efficient. This option is considered an upgraded version of manual faecal sludge emptying.

Note: Thick or dried material cannot be pumped and garbage in pits may block the hose, and must be manually removed prior to emptying. Initial capital costs are higher and spare parts may be not available locally, but due to the efficiency and increased collection of sludge, it can still be financially viable. Each trip can transport 800 litres.

Cost estimate:

• Per trip = TSh 40,000 - 60,000



Sludge treatment plant: After faecal sludge is emptied and conveyed from on-site sanitation solutions, it is treated using settling and drying processes. First the sludge is placed into a settling tank or biogas reactor, where suspended solids sink to the bottom and lighter constituents (wastewater) float to the surface. Solids are then released into a basin to dry under sun exposure, and prepared for use as soil conditioner. Lighter constituents are treated through an Anaerobic Baffle Reactor (ABR) followed by a gravel filter, and discharged accordingly.

Cost estimate:

- DEWATS for receiving 0.5m3/day wastewater (for 20 people)
 - Construction = TSh 10,800,000
- DEWATS for receiving 4m3/day wastewater (5500 households)
 - Construction =TSh 35,000,000
 - Operation & maintenance = TSh 120,000/month (fuel for vehicles)
 - Salary for operators = TSh 150,000/month per person

Greywater re-use/disposal





Connect to individual disposal facility (e.g. Vertical garden/agriculture): Greywater can be used to water smallscale, vertical gardens at household level or diverted for irrigation in urban agriculture (See Page 18).

Cost estimate:

Vertical garden (using rice-bag) = TSh 30,000 filled with layers of gravel, soil and sand. On the sides of the bag, holes are cut and seeds are planted.


Vertical garden (constructed) = TSh 130,000 (1.5m high, 40cm diameter) filled with layers of gravel, soil and sand. On the sides of the bag, holes are cut and seeds are planted.



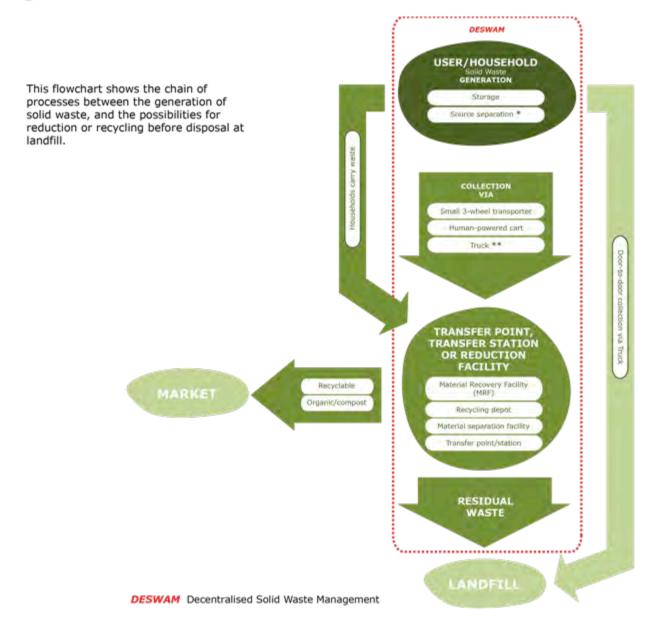
Connect to existing wastewater system:

See Page 5

See Page 18 for more information on how to integrate these options into existing centralised drainage and stormwater infrastructure, following adequate treatment.







Source separation

Source-separation is recommended for all areas, however some specific pre- and postconditions are required:

- Pre-conditions collection methods must be modified:
 - Trucks with separate compartments
 - Recycler collects waste directly from households
- Post-conditions there must be somewhere for the separated waste sources to go, such as a market or further processing industry:
 - Compost
 - Plastic / paper / metal recycling

NOTE: Collection via Truck is optional, although, it is not advisable to separate waste with reduction methods. Due to the large volume of waste collected via truck, separation is too costly and labour intensive.



Household storage: refers to the storage of solid waste in either a plastic bag, dustbin or other form of container that can be sealed/closed to prevent insects or rodents from entering, and reduce the risk of causing disease.

Cost estimate:

- Small plastic dustbin (shown) = TSh 13,000
- Medium plastic dustbin = TSh 22,000
- Large plastic trash bin (shown) = TSh 80,000 100,000



Household source separation: refers to the process of manually separating solid waste into fixed categories, according to collection and re-use demands. Ideally, solid waste is separated into categories such as: organic, recyclable, paper and residual waste, and can be stored in bags, buckets or dustbins prior to collection.

Cost estimate:

See above

Recommended solutions for this selected area:

Solid Waste collection methods

Households carry waste



To truck on schedule: In areas unable to receive door-to-door household collection services, households can carry contained solid waste to the truck according to a collection schedule. Trucks then transport collected solid waste to a final landfill site.

Cost estimate:

N/A

NOTE: Due to economy of scale, solid-waste collection via truck is not viable unless linked with neighbouring areas

Door-to-door household collection



Pushcart or 3-wheel transporter: refers to human-powered or simple, motorised methods for collecting solid waste from each household.

Cost estimate:

See below


Solid waste Collection fees

Cost estimates for formal monthly contract with municipal waste collection services (according to municipal guidelines):

- Low income = TSh 3,000 5,000 / household / month
- Middle income = TSh 10,000 / household / month
- High income = 15,000 / household / month

Formal monthly fees should be paid in all areas, however under some circumstances service providers do a "pay-as-you-go" system, where each bag of waste deposited incurs a fee of TSh 500 – 3,000 (depending on the weight)

Innovative SWM solutions beyond conventional systems: Introducing DESWAM for waste recovery



Decentralised Solid Waste Management (DESWAM) is based on the integration of decentralised waste management systems with urban planning and public waste management systems. DESWAM systems are characterised by their simplicity, which is expressed by on- or off-site basic waste separation into three groups - organic waste, recyclable waste, and residual waste - and by implementing simple composting technologies on available sites. Through waste separation and reduction processes, DESWAM can help reduce the amount of solid waste transported to final landfills by up to 60%, while also allowing for alternative income generation for solid waste management operators.

A DESWAM facility can be designed to manage varying amounts of incoming solid waste per day, depending on individual community needs. The applications of this system are primarily based on three management principles: waste separation, recycling and reuse through composting. For every DESWAM facility, these principles are combined according to their specific characteristics to a customised treatment system.

Waste recovery options (DESWAM)



Compost Facility (CF): is a location where organic waste is transformed into compost. Compost is organic matter that has been decomposed to become a natural soil additive and fertiliser.

Cost estimate: Not Possible

Prices for such facilities vary significantly based on scale and incoming types of waste. Contact BORDA directly for more information.

NOTE: This intervention is only possible if sufficient land is available, or the service connects with other neighbouring areas



Material Separation Facility (MSF): is a facility where waste is separated into recyclable and residual waste, but NO composting is done on the site. Organic waste is only separated at this facility if a Compost Facility is available on another site and waste can be transported there for processing. All recyclable waste is collected and sold for profit to individuals or recycling industries and all residual waste is stored in temporary waste holding containers until being transported to landfill.

Cost estimate: Not Possible

Prices for such facilities vary significantly based on scale and incoming types of waste. Contact BORDA directly for more information.

NOTE: This intervention is only possible if sufficient land is available, or the service connects with other neighbouring areas



Transfer point: is an open-air, temporary waste storage and collection points, where waste accumulates. When a sufficient amount of waste has accumulated at the transfer point, this waste can be removed and transported to a waste reduction facility or to the final landfill site.

Transfer points may consist of skip containers, tractor-trailers, or other forms of temporary containment for solid waste. Alternatively it might just be an open piece of land.

Cost estimate:

8m3 skip container = TSh 8,000,000 - 10,000,000



Transfer station: is a larger, formal waste transfer facility where waste is brought in, often processed somehow (e.g. sorted and/or compressed). When a sufficient amount of waste has accumulated at the transfer station, this waste can be removed and transported to a waste reduction facility or to the final landfill site.

Cost estimate: Not Possible

Prices for such facilities vary significantly based on scale and incoming types of waste, as well as the cost of the land. Contact BORDA directly for more information.



Recycling Depot (RD): is a facility where recyclables are brought from individuals at the low volume market price and sold to markets or industry in bulk at the high volume market price.

Cost estimate: Not Possible

Prices for such facilities vary significantly based on scale and incoming types of waste. Contact BORDA directly for more information.

NOTE: This intervention is only possible if sufficient land is available, or the service connects with other neighbouring



Material Recovery Facility (MRF): is essentially a combination of a MSF, a compost facility and a Recycling Depot.

Cost estimate: Not Possible

Prices for such facilities vary significantly based on scale and incoming types of waste. Contact BORDA directly for more information.

NOTE: This intervention is only possible if sufficient land is available, or the service connects with other neighbouring areas

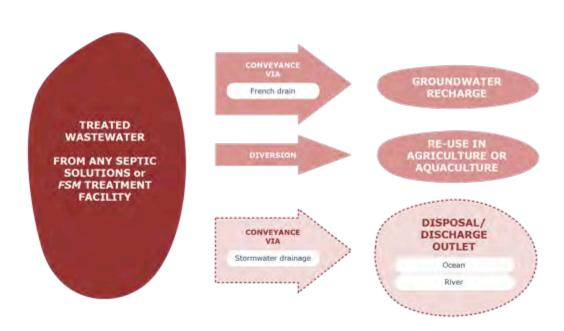


Stormwater drainage & discharge of treated wastewater

The aforementioned solutions for wastewater treatment are designed to be integrated into existing centralised drainage and stormwater infrastructure (where possible), following adequate treatment. Alternatively, treated waster can be discharged on-site into the groundwater or re-used in agriculture/aquaculture.

Post-treatment disposal options includes the following:





* In areas where stormwater drainage does not connect to discharge outlets located at rivers or the ocean, drainage needs to be extended. To ensure this is done correctly, it is advised the construction of stormwater drainage should occur first at these discharge outlets, and work backwards up-stream towards the source of generated wastewater.

Additional factors and planning requirements to be considered:

- Regulated discharge permits
- Regulated number of sources discharging into one area
- Alternative diversions for water re-use (e.g. agriculture / aquaculture)

Recommended solutions for this selected area:

Groundwater recharge



French drain: is a trench that is filled with gravel, which then acts as a conduit for water runoff. A common design for a French drain might include a perforated drainage pipe wrapped with filter cloth/membrane, submerged in course aggregate (gravel) and sloped for drainage.

Cost estimate:

- Household (< 8 people; discharge < 1m3/day) = TSh 300,000
- Communal/public (10-100 people; discharge 1-5m3/day) = TSh 500,000 - 1,000,000



Soak away (or soak pit): is essentially a pit designed with the purpose of allowing treated wastewater to infiltrate into the ground. A soak pit should be located more than 50m from drinking water sources (e.g. Boreholes), and never less than 2m above the groundwater table.

Cost estimate:

Diameter maximum 3m (for 6-10 people), depth of 1.5m, using perforated blocks or spaced blocks = TSh 2,000,000 -3,500,000 (depending on availability of construction material)

Re-use in agriculture / aquaculture



Re-use of treated wastewater in agriculture and/or aquaculture: helps to promote sustainable farming practices and ecosystem services, as well as conserving scarce water resources.

Using treated wastewater for irrigation may also reduce purification levels and fertilisation costs, because soil and crops serve as biofilters, and wastewater contains nutrients.

Treated wastewater is also beneficial when used in aquaculture, as the nutrients provide natural food for fish.

Cost estimate:

Costs vary significantly based on the volume of wastewater generated, as well as the length of drainage connecting the source of treated wastewater to the point of discharge.

Disposal / discharge

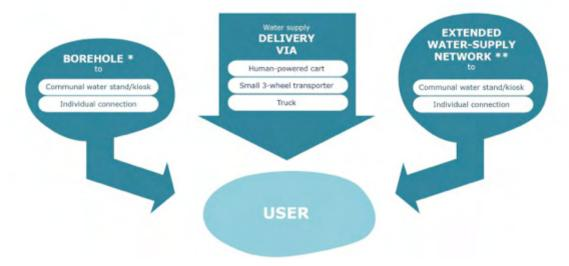


Disposal / discharge outlet: is the point where stormwater and treated wastewater is released back into the surface water bodies, e.g. ocean or rivers.

Cost estimate:

Costs vary significantly based on the volume of wastewater generated, as well as the length of drainage connecting the source of treated wastewater to the point of discharge.

Water supply



- * Borehole connections should not be located within a 50m radius of unlined pit latrines, as per Tanzanian Law.
- ** If the centralised water supply network is extended, the wastewater network and treatment facilities must also be extended in the same areas, so that consumption and discharge quantities are matched

Recommended solutions for this selected area:

Borehole



Borehole: is a narrow shaft bored into the ground, either vertically or horizontally, in order to access underground water reserves. Individual boreholes may be accessed by one household or shared by a number of households.



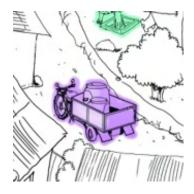
Individual connection: individual boreholes may be accessed by one household or shared by a number of households.

Cost estimate:

Construction + pump = TSh 4-6 million (depending on location, depth of borehole required to reach fresh water, ground conditions)

There will be on-going costs for maintenance of pump, and occasional cleaning of borehole when necessary.

Water supply delivery

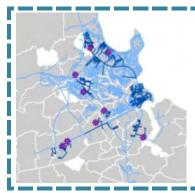


Manual pushcart, 3-wheel transporter: refers to humanpowered or simple, motorised delivery methods for supplying water to households with limited access.

Cost estimate:

- Fresh water: 1m3(1,000L) = TSh 15,000-35,000
- During times of water-scarcity: 5L = TSh 500-1,000

Extend to water supply network



Centralised water supply network refers to a vast network of underground pipes, which connect water sources (e.g. ground of surface water) directly to the end users.



Individual connection: refers to a household connection to the public water supply network.

Cost estimate:

- Connection to DAWASA network = TSh 380,000-420,000
- Per m3 water = TSh 1,098



Cross-cutting measures



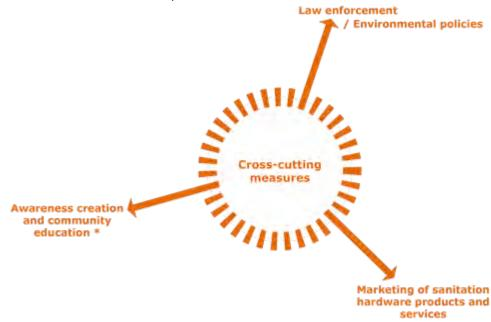






Certain cross-cutting measures need to occur wherever a sanitation intervention takes place!

The following cross-cutting measures include "software" activities to complement and reinforce the abovementioned "hardware" or service options:



Recommended measures for this selected area:



On-site sanitation marketing: might come in the form of a mobile Sanitation Exhibition, which moves around to various communities to exhibit information on sanitation options and technologies.

Cost estimate:

- One day Sanitation Exhibition (includes 3-4 staff & volunteers) = TSh 3,400,000 (+ TSh 300,000 for faecal sludge expert to attend one day):
 - o 1 day on site
 - 1 day set-up
 - 1 day take-down/re-stock

Additional resources & references

For more detailed information on the options within this catalogue, please refer to the following resources:



BORDA, 2009

"Decentralised Wastewater Treatment Systems (DEWATS) and Sanitation in Developing Countries: A Practical Guide"



WEDC, 2004

"Catalogue of Low-cost Toilet Options: for Dar es Salaam"



Eawag / Sandec, 2014 "Compendium of Sanitation Systems and Technologies" 2nd Edition



Eawag / Sandec, 2014 "Faecal Sludge Management book"



UN-HABITAT, 2008 "Constructed Wetlands Manual"



Eawag / Sandec, 2014 "Anaerobic Digestion of Biowaste in Developing Countries: Practical Information and Case Studies"



People's Development Forum (PDF) & **Polytechnic University** of Madrid, 2013 "Bidhaa za usafi wa mazingira kwa bei nafuu: CHOO BORA na MAZINGIRA SAFI. Wlaya

ya Chamwino"

References

- Bill & Melinda Gates Foundation (BMGF) (2012) Water, sanitation & Hygiene Strategy Overview, Global Development Programme.
- Gutterer, B., Sasse, L., Panzerbieter, T. and Reckerzügel, T. (2009) *Decentralised Wastewater Treatment Systems (DEWATS) and Sanitation in Developing Countries: A Practical Guide*. Loughborough University, UK: Water, Engineering and Development Centre (WEDC).
- Obika, A. (2004) Low-cost toilet options a catalogue: Social marketing for urban sanitation. London, UK: WEDC.
- Tilley, E., Lüthi, C., Morel, A., Zurbrügg, C. and Schertenleib, R. (2008) *Water and Sanitation in Developing Countries: Compendium of Sanitation Systems and Technologies*. Swiss Federal Institute of Aquatic Science and Technology (EAWAG): Dübendorf, Switzerland.
- WSSCC (2000) Bellagio Statement: Clean, Healthy and Productive Living: A New Approach to Environmental Sanitation [online], WSSCC Working Group Environmental Sanitation, Swiss Federal Institute of Aquatic Science and Technology (EAWAG): Dūbendorf, Switzerland.

